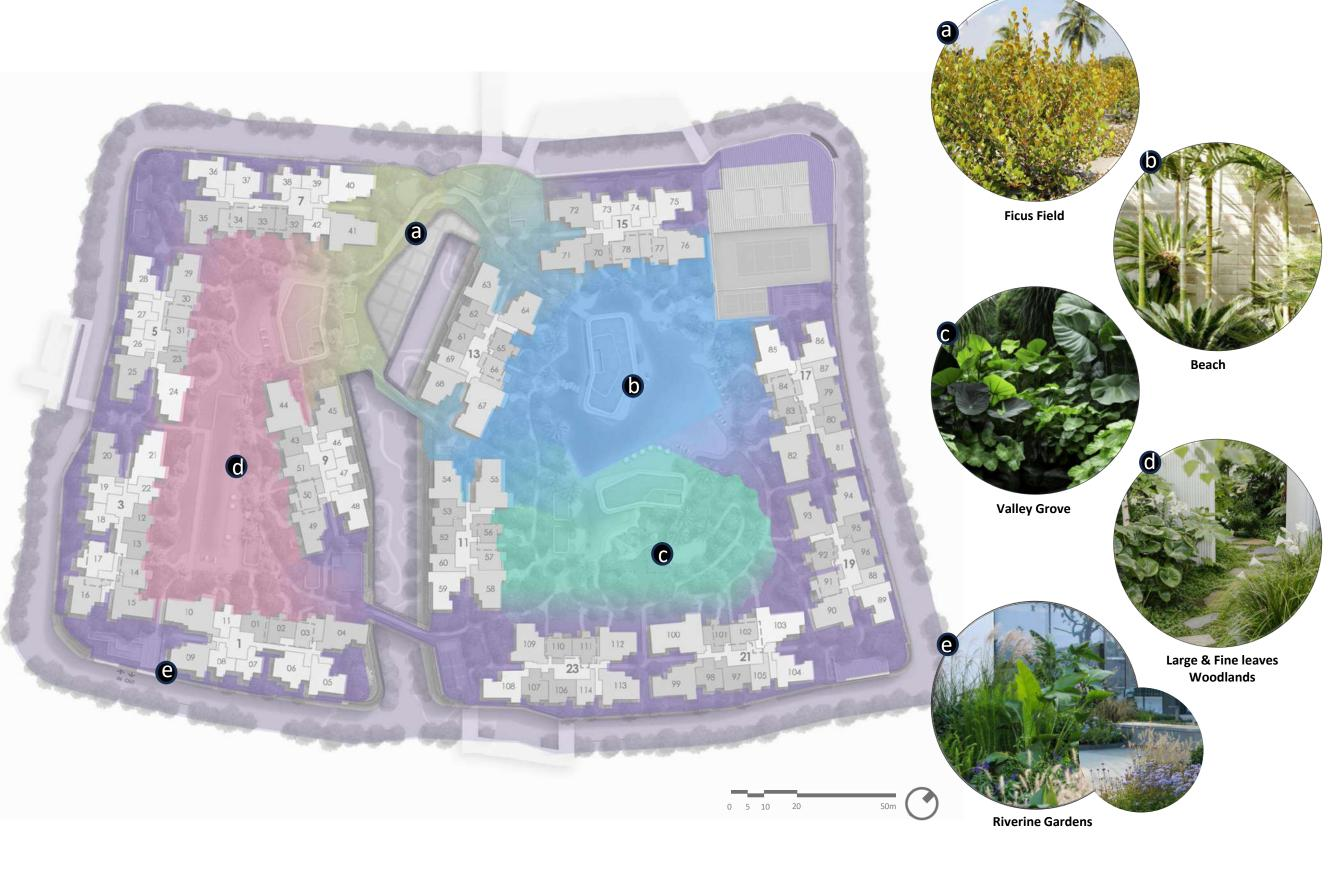
PARK TOWN RESIDENCE

Presented by 2nd Edition

Interior Design Common Areas




NOT FOR CIRCULATION





Function Room





Co Working Lounge






Gym with Private Pods





Dance Studio/ Yoga Room






Kids Entertainment Room





Kids Function Room





Interior Design Residential Units



FINISH PROVISION

TIER 1

TYPE AS1, AS2, AS3,AS4

TYPE B1, B2(p), B2, B3

TYPE BP1(p), BP1, BP(p), BP2, BP3(p), BP3, BP4(p), BP4, BP5

TIER 2

TYPE CP1(p), CP1, CP2, CP3, CP4, CP5(p), CP5, CP6(p), CP6, CP7(p), CP7, CP8

TYPE CPS1(p), CPS1, CPS2(p), CPS2, CPS3(p), CPS3, CPS4, CPS5

TYPE D1(p), D1, D2(p), D2, D3(p), D3, D4(p), D4

TYPE DP1(p), DP1, DP2(p), DP2

TIER 3

TYPE E1(p), E1


SCHEME 01 UNIT PALETTE

TYPE BPS1(p), BPS1, BPS2

TYPE C1, C2, C3, C4, C5



SCHEME 02 UNIT PALETTE





NOT FOR CIRCULATION TIER 01 UNIT PALETTE

FINISH PROVISION

LIVING, DINING, STUDY, **OPEN KITCHEN**








WALL TILE (600 x 600mm) R10

LIVING & DINING, OPEN KITCHEN FLOOR TILE (1200 x 600mm) MATT

WET KITCHEN BACKSPLASH (1500 x 750mm) HONED

WET KITCHEN



FLOOR TILE (600 x 600mm) R10

BALCONY



BEDROOM



BEDROOM L1220 x W180 x 5mm thk LVT Vinyl with PVC backing to match selected vinyl

BATHROOM



ALL WALL TILE (600 x 600mm) MATT



CBATH ALL WALL TILE (600 x 600mm) MATT



CBATH + MBATH FLOOR TILE @ BASIN & WC (600 x 600mm) R10



CBATH + MBATH FLOOR TILE @ SHOWER (600 x 300mm) R10



KITCHEN COUNTERTOP - QUARTZ



UNIT DOOR FRAME - VENEER



VANITY COUNTERTOP - SOLID SURFACE



BPS1 - KITCHEN TIER 1









BPS1 - BATHROOM TIER 1

MASTER BATH



COMMON BATH





VANITY SIDE OPEN SHELF W/ TOILET ROLL HOLDER

TIER 1 WARDROBE



MASTER WARDROBE








COMMON WARDROBE





1350 L X 650 D X +/- 2790 H mm





(600 x 600mm) R10



CPS2 - KITCHEN

TIER 2

* LIGHTING POINT TO BE PROVIDED (LED LIGHTING FIXTURE UNDER SHOWFLAT ID TREATMENT)









CPS2 - BATHROOM

TIER 2

MASTER BATH



COMMON BATH





VANITY SIDE OPEN SHELF W/ TOILET ROLL HOLDER



DP2 - KITCHEN

TIER 2

* LIGHTING POINT TO BE PROVIDED (LED LIGHTING FIXTURE UNDER SHOWFLAT ID TREATMENT)









DP2 - BATHROOM TIER 2

MASTER BATH



VANITY SIDE OPEN SHELF W/ TOILET ROLL HOLDER





DP2 - BATHROOM

TIER 2

JUNIOR MASTER BATH



COMMON BATH





VANITY SIDE OPEN SHELF W/ TOILET ROLL HOLDER



TIER 2 WARDROBE



MASTER WARDROBE







COMMON WARDROBE





1400 L X 650 D X +/- 2790 H mm



Premium Provisions Residential Units




PREMIUM PROVISIONS

Kitchen Appliances







	1-Bedroom + Study/ 2-Bedroom	2-Bedroom Premium/ 2-Bedroom Premium + Study	3-Bedroom (Type C1)	3-Bedroom (Type C2, C3, C4, C5)	3-Bedroom Premium/ 3-Bedroom Premium + Study	4-Bedroom/ 4-Bedroom Premium	5-Bedroom Premium
Hood (60cm) - Bosch	✓	\checkmark					
Hood (90cm) - Bosch			\checkmark	\checkmark	\checkmark	\checkmark	✓
2 Zone Induction Hob - Bosch	✓	✓					
3 Zone Induction Hob - Bosch			\checkmark				
3 Zone Gas Hob - Bosch				\checkmark	\checkmark	\checkmark	✓
Oven - Bosch	\checkmark	\checkmark	\checkmark	\checkmark	\checkmark	\checkmark	✓
Steam Oven - Bosch							✓
Fridge (325 I) –Samsung	\checkmark	\checkmark					
Fridge (458 I) – Samsung			\checkmark	\checkmark			
Fridge (617 I) – Samsung					\checkmark	\checkmark	✓
Wine Chiller - Vintec						\checkmark	✓
Washer Cum Dryer - Bosch	\checkmark	\checkmark	\checkmark	\checkmark			
Standalone Washer & Dryer - Bosch					✓	✓	✓





Disclaimer: While every reasonable care has been taken in preparing this brochure and in constructing the models and showflats, the developer and the marketing agent cannot be held responsible for any inaccuracies or omissions. Visual representations, models, showflat displays and illustrations, photographs, art renderings and other graphic representations and references are intended to portray only artistic impressions of the development and cannot be regarded as representation of fact. Floor areas are approximate measurements and subject to final survey. The property is subject to inspection by the relevant authorities to comply with the current codes of practice. All information, specifications, renderings, visual representations and plans are current at the time of publication and are subject to change as may be required by us and/or the competent authorities' and shall not be regarded as statements or representations of facts. All plans are subject to amendments as directed and/or approved by the building authorities. All areas are approximate measurements only and subject to final survey. The Sales and Purchase Agreement shall form the entire agreement between us, the Developer and the Purchaser and shall supersede all statements, representations or promises made by us or the Marketing Agent.

